

## Why Boise Cascade?

- Exceptional customer service.
- We stand behind your purchase.
- Quality products and competitive prices.
- Customer satisfaction.

## Therma-Tru. Doors. Uncompromising quality, inside and out.

### **#1 Among Building Pros**

It's a brand you can trust. Why? Because year after year, building professionals rank Therma-Tru #1 - as the brand they prefer most - in entry doors.\*

### **Experience & Know-How**

Behind every Therma-Tru door stands decades of experience and technical know-how. Therma-Tru makes or

recommends every aspect - from the glass to the hinges - to bring your home durability and reliability through the years.

### **Lifetime Limited Warranty**



attention to every detail



**LIFETIME** that goes into a door, you can stand behind

its parts longer than the rest. That's why your Therma-Tru fiberglass door system

is backed with a lifetime limited warranty

- the industry's most comprehensive warranty of its kind.

### **Energy Efficiency**



Discover our ENERGY STAR® qualified doors at:

thermatru.com/energy-efficiency

## The Importance of Curb Appeal.

A stylish new front entryway can help convey your personal style and highlight your home's overall architectural style and curb appeal.

"The door gives a focal point to the front of the house."

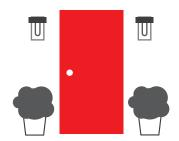
– Homeowner, Survey Respondent



#### Fresh look. Increased value.

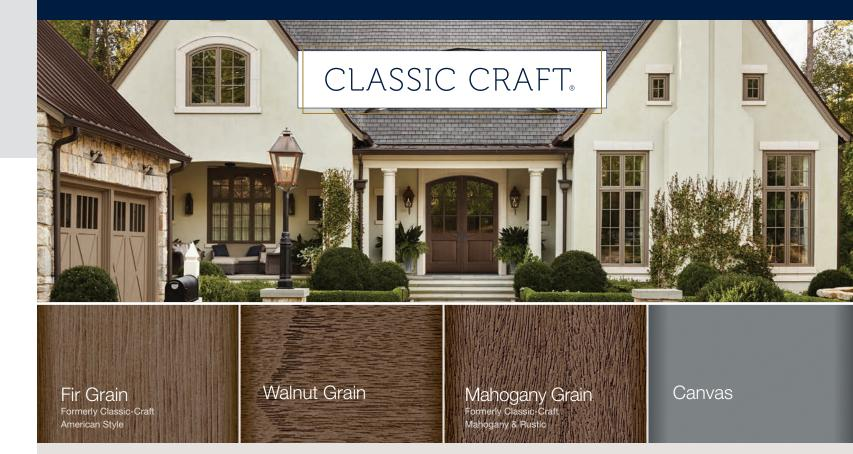
In a recent survey, real estate agents were shown images of various homes, including some that had been modified with a new Therma-Tru door, and asked to estimate the value of the home. While results varied, the survey suggests choosing a Therma-Tru door that complements the home's architecture could add up to 7% to the perceived value of a remodeled home.\*\*\*

That's a potential increase of up to \$21,000 on a \$300,000 home for a project that can be done in a single day.



Top: Classic Craft Walnut Grain Door - CCW903, Finish - Rustic Clay Bottom Left: Fiber-Classic Mahogany Collection, Chord Glass with SDLs, Door - FCM4814XC, Sidelites - FCM2050XCSL; Clear Glass, Transom - 19220T,

### Bottom Middle: Smooth-Star, Latitude Glass, Doors - S4525-ADVF, Finish - Onyx Bottom Right: Classic Craft Mahogany Grain, Low-E Glass with SDLs, Door - CCM2806, Finish - Acorn



## An unrivaled entry experience.

Our premier engineered-to-last entryways showcase remarkably authentic wood grains and textures. Discover exquisite textures with grains hand selected from the finest natural wood species and meticulously recreated with our revolutionary AccuGrain, technology.







## Fiber-Classic. & Smooth-Star. Door Options



Smooth-Star



Get the look and feel of rich Mahogany or warm Oak with excellent performance and value.

#### Smooth-Star. Doors

Get a smooth surface for plenty of color options with exceptional performance and value.



<sup>\*</sup>Based on version 6.0 ENERGY STAR product specification for windows, doors and skylights

Note: See your Therma-Tru seller or visit www.thermatru.com for details on limited warranties and exclusions, and ENERGY STAR qualified products.



<sup>\*\*</sup>Not a guarantee of investment returns, increase in value or selling price. See 2021 Therma-Tru National Home Valuation Study surveying real estate agents about perceived remodeled home value estimates based on exterior appearance. Not based on actual home sales data, Results may vary based on region, door style and home style. Study was commissioned by Therma-Tru and conducted by the Farnsworth Group, an independent research provider

## Casual







Incorporating mixed materials in softer hues, casual home styles feature nature-inspired finishes combined with light and airy influences to create a cozy, lived-in look.

- Functional Details
- Artisan Textures
- Welcoming Front Porches
- Tapered or Square Columns
- Flush-Glazed Glass 1D Black Nickel Caming 1C **Brushed Nickel Caming** 1A **Brass Caming** XC Chord
- XJ Chinchilla
- XN Granite LE Low-E
- Scrolled & Flat Advanta Lite Frame
- Scrolled Advanta
- Lite Frame
- Flat Advanta Lite Frame SDL Simulated Divided Lites
- SDLF1 1 1/8" Flat SDL
- SDLF5 4 1/4" & 5 1/2" Flat Combo SDL
- GBG Grilles Between Glass

Above: Smooth-Star, Saratoga Glass, Door - S6240, Sidelites - S6201SL, Finish - Cabernet

### Classic Craft<sub>®</sub>



Fir Grain Low-E SDL CCA2350-SDLF5LE ♠ **Stained Acorn** 



Fir Grain Homeward... CCA211 **(1D, 1C)** Stained Wildflower Honey



Fir Grain CCA1100 **Stained Driftwood** 



LIFETIME

Canvas **Granite SDL** CCV940XN-SDL ▲ **Painted Cypress** 

### Fiber-Classic. & Smooth-Star.





Mahogany Maple Park. FCM900 ■ (1D, 1C) Stained Mulberry

Smooth

**S3540** (1D, 1C, 1A)

Painted Obsidian

Calix



Oak Sedona FC131 (1D, 1C) **Stained Autumn** Harvest



Clear GBG S1401-GBG ▲ Painted Indigo



Smooth Saratoga™ **S6240 (1D, 1C) Painted Canyon** 



Smooth **Chord SDL** S606XC-SDL **Painted Estuary** 



Smooth Low-E SDL S4816-SDLF1LE **▲** Painted Cypress




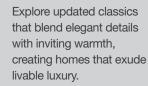
Mahogany Chinchilla SDL FCM4814XJ-SDLF1 ▲ Stained Autumn Harvest

## Traditional









- Steep-Pitched Rooflines
- Multi-Pane Windows
- Modest Porches
- Simple Column



Above: Smooth-Star, Latitude Glass, Doors – S4525-ADVF, Finish – Onyx; Fypon Product: CHCST144X6, 6" Craftsman Step Crosshead, Trimmable, FLT109-12, Smooth Flat Trim

### Classic Craft.



Provincial. **CCR30028** (1D, 1C, 1A) **Stained Driftwood** 



**Mahogany Grain** Clear SDL CCM2804-SDLF6 ▲ **Stained Tumbleweed** 



**Mahogany Grain** Lucerna. CCM2802 (1D, 1C) **Stained Raven** 



LIFETIME

**Mahogany Grain** CCR205 **Stained New Earth** 

LIFETIME

### Fiber-Classic. & Smooth-Star.



Smooth Maple Park. S6100 **Painted Cabernet** 

Smooth

Concorde<sub>™</sub>

**S426 ■** (1D, 1C, 1A)

Painted Indigo



Smooth Latitude **S4525 ■** (1D, 1C, 1A) **Painted Estuary** 



Smooth Clear SDL S2104-SDL ▲ **Painted Arctic Ice** 



Clear GBG FCM1408-GBG ♠ Stained Wildflower Honey



Mahogany Clear SDL FCM65-SDL **■ Stained Acorn** 




Mahogany FCM220 **Stained Rustic Clay** 



Smooth S200 **Painted Peregrine** 

## Modern



Cool classics mix with modern warmth to create a remixed retro vibe, complete with geometric influences including strong lines and asymmetrical details.

- Flat or Shed Rooflines
- Geometric or Angular Shapes
- **Expansive Windows**
- Minimal Decoration
- Flush-Glazed Glass 1D Black Nickel Caming
- **Brushed Nickel Caming** 1C
- 1A Brass Caming
- XK Reeded
- XE Satin Etch XC
- Chord LE Low-E
- FF Flat Frame
- Scrolled & Flat Advanta Lite Frame
- Simulated Divided Lites
- SDLF1 1 1/8" Flat SDL
- SDLF2 3 1/2" Flat SDL
- SDLF4 5 1/2" Flat SDL

### Classic Craft<sub>®</sub>



Satin Etch SDL CCA2310XE-SDLF4 ▲ **Stained Raven** 



Mahogany Zaha CCM2803 (1D, 1C) Stained Driftwood



Walnut CCW903 Stained Acorn



LIFETIME

LIFETIME

LIMITED WARRANTY

Fir CCA1150 Stained Barley

### Fiber-Classic. & Smooth-Star.



Mahogany FCM1652 **■** (1D) Stained Raven

Smooth

**Painted Alpine** 

S1100




Smooth **Echelon S2233 ■** (1D, 1C, 1A) Painted Indigo



Smooth Satin Etch SDL S685LXE-SDLF2 ▲ **Painted Canyon** 



Smooth Low-E SDL S5715-SDLF1LE **▲ Painted Ruby Red** 

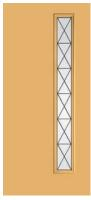




Pulse Ari Smooth, Chord S2XC **Painted Ruby Red** 



Pulse Echo Oak, Reeded FC85LXK-FF Stained Tumbleweed



Pulse Línea Smooth, Calix S1RCX 🛮 Painted Golden Wheat

# Other

## Inspired Entries





Combines practicality with classic looks in almost any form. Represents elements from a variety of styles.



XC LE Low-E Scrolled & Flat Advanta Lite Frame

SDL Simulated Divided Lites SDLF6 1 3/5" Flat SDL 20-Minute Fire-Rated 6 WBDR Options

Top: Smooth Star, Internal Blinds, Door – S2600, Finish – Alpine Middle: Smooth-Star, Low-E Glass,

Bottom: Traditions Door - TS210

Doors - S2000



Canvas Chord CCV05020XC **Painted Alpine** 



Mahogany Low-E SDL CCM2806-SDLF6 ▲ Stained Acorn



LIFETIME

Fir Low-E CCA210 ▲ Stained Raven

## Fiber-Classic. & Smooth-Star.



Low-E

CCA2400 ▲

Stained Rustic Clay

Classic Craft.

Oak Low-E SDL 2010-SDLLE ♠ Stained Acorn



Smooth **Internal Blinds** S2600 🌢 **Painted Cypress** 



Smooth Low-E S2000-LE **6**9 **Painted Onyx** 



LIFETIME

Smooth **Internal Blinds** S132 🛮 **Painted Granite** 



Smooth Low-E S2100-LE ▲ **Painted Alpine** 



**Traditions** S3501L-DDBF Painted Golden Wheat



Smooth SSF120 ( Painted Indigo

Handcrafted and professionally applied, a PrismaGuard finish is built to last, giving your customers confidence and peace of mind.









Fiber-Classic, Smooth-Star, Pulse & Steel

able Professiona

### PrismaGuard<sub>®</sub> Stain



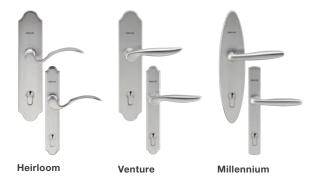
### PrismaGuard, Paint



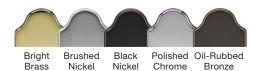
## Hardware Options

## Multi-Point Locking System

#### **Exterior Handlesets**



#### **Finish Options**



#### **Standard Door Options**



# THERMA TRU®

See your Therma-Tru seller or visit thermatru.com for details on available product sizes and options, limited warranties and exclusions, Riders and ENERGY STAR qualified products.

©2024 Therma-Tru Corp. All rights reserved. All trademarks and images featured are owned by their respective company and used with permission. Registered trademarks are registered in the U.S. and may be registered internationally. Therma-Tru Corp. and Larson Manufacturing Company are part of Fortune Brands Innovations, Inc. – an industry-leading home and security products company. ENERGY STAR is a government program that helps consumers protect the environment through superior energy efficiency and is a registered trademark of the U.S. Department of Energy and the U.S. Environmental Protection Agency. HOT 25020074 / FEB 2025



Boise Cascade®

Boise Cascade Millwork Orlando 863-940-5920 millwork.bc.com